

Let the story writing begin!





Brainstorming

Where the best stories begin.

Brainstorming is a way to come up with new and different ideas. Use this activity booklet to write or draw whatever comes to your mind. You'll end up with a **GREAT STORY!**



Story Structure All stories have a beginning, middle and an end.

Write down or draw how you want the story to start, what happens during the story, and how will it end.

Beginning

Middle

End



For more information and how to enter visit: pbskids.org/read



Main Character The person, animal or thing your story is about.

Create a list of different characters you want in your story and describe them. (Spike the dog is fluffy, Aunt Sally always wears funny clothes.)


Character

Description

Setting Where your story takes place.

Create a list of different places (the zoo, the moon) and choose whether it's the past, present or future (last year, next Tuesday). Think about how the setting might affect your character (the snow made it cold).

Setting





Problem & Resolution The challenge your character(s) face and how they overcome it.

Problem









All that brainstorming has paid off! You now have a basic plan. Turn the page over and use the space to start your story.

Have fun!